## Affect of the activating Smartclty business in Asia to the global warming

Hisakazu Okamura, Vice president for International affairs, Asia University Prof. Urban Innovation,





## Hisakazu Okamura

1955	Tokyo Japan
1982-2015	Leader, Smarter city, IBM Japan
2015	Vice President for International Affairs
	Professor Urban Innovation, Smart city
	Asia University,

World Award 50 Most Impactful Smartcities Leaders 2017

etc.



## Books


## Creating, Analysing and Sustaining Smarter cities United Kingdom 2017

## Smartcity Ascii Media Works 2011

etc.









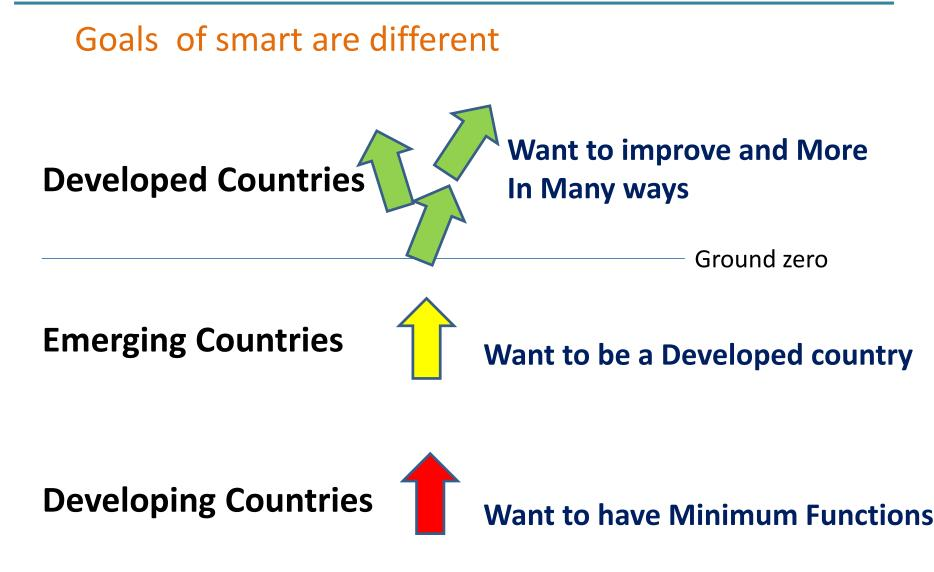


## **Smartcity Projects in Large scale 608**

#### Increase the energy use (In Red) Green Energy Related (In Green)

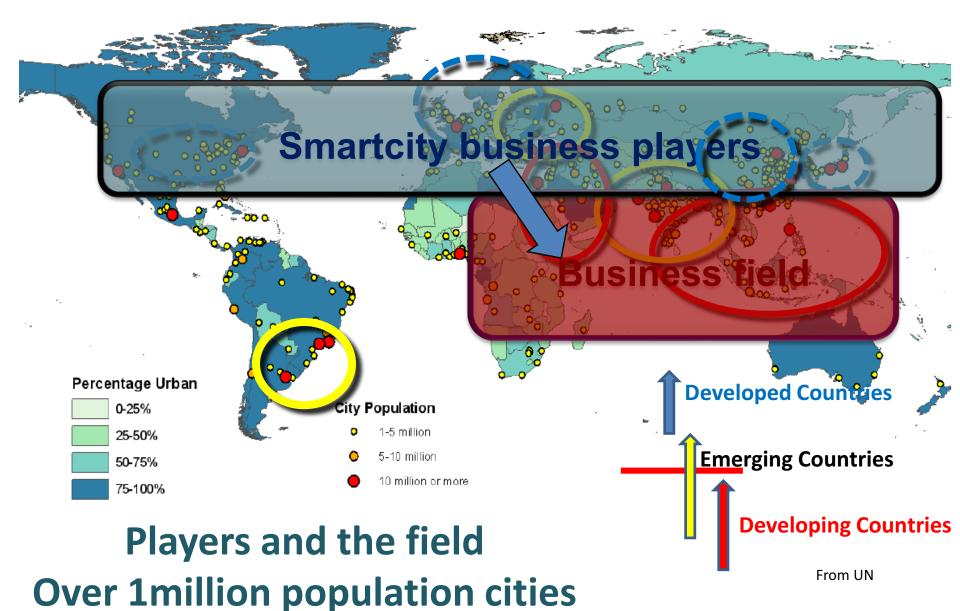
Classification	Number	Classification	Number
Smart Grid type	188	Water treatment type	44
Renewable energy type	165	Heat supply type	37
Urban development/redevelopment	142	Aging measures type	35
Technology demonstration type	132	Health and Welfare type	32
IT development type	125	Smart building type	30
Urban development model new	100	Storage type	30
Industrial Zone Development type	74	Reconstruction type	16
Administrative services type	73	Smart Village type	13
Service demonstration type	71	Car sharing type	13
EV –implementation type	62	Hydrogen supply type	12
Next-gen transportation system type	57	Ancillary service type	4
Smart House type	52	Smart factory type	3
Environmental protection type	45	Marketing type	2





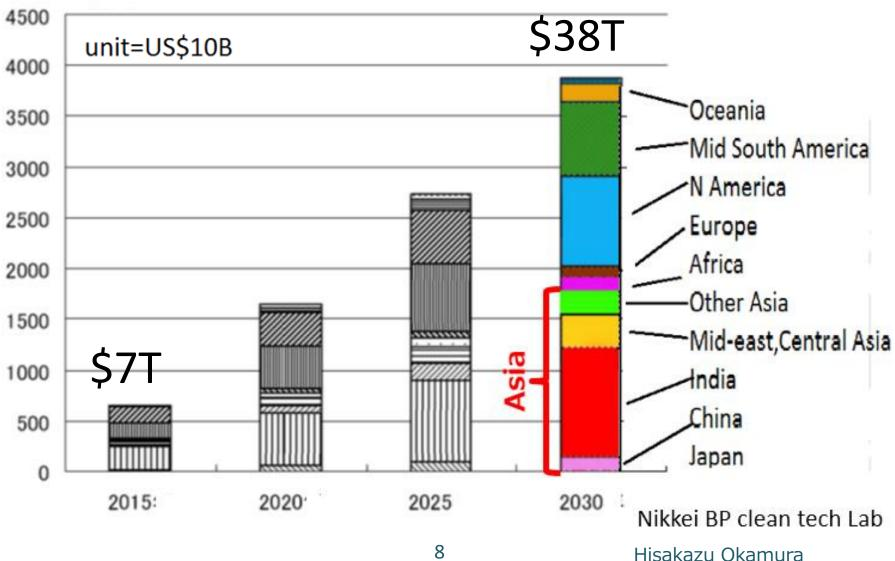


7



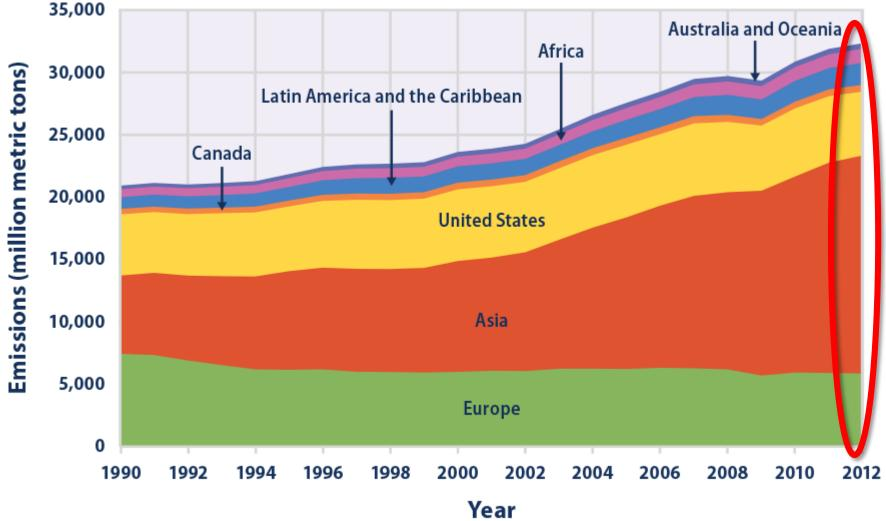


## **Smartcity Total Market Estimation**



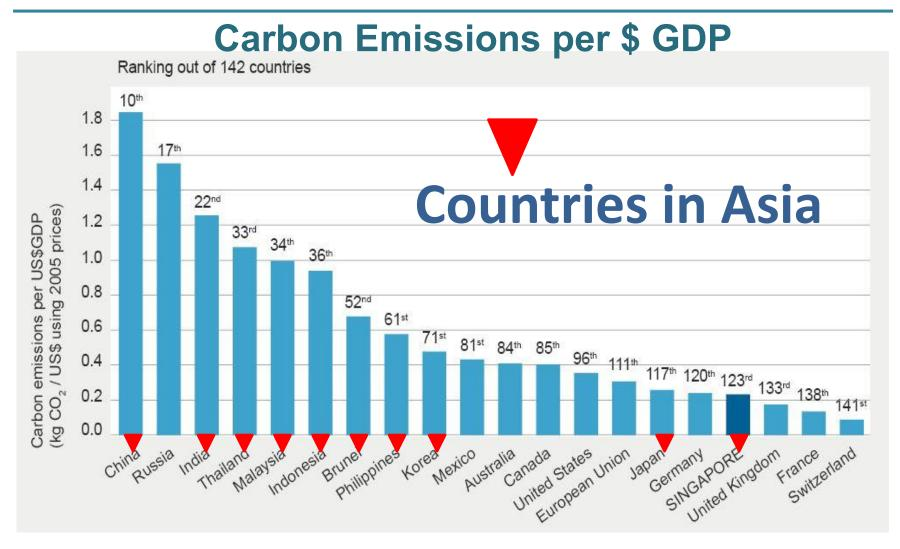


## Global Carbon Dioxide Emissions by Region, 1990–2012



Data source: WRI, 2015<sup>6</sup> Web update: August 2016





Source: CO<sub>2</sub> Emissions from Fuel Combustion - 2015 Highlights © OECD/International Energy Agency, 2015



## **CO2 Per Capita trends**

## Singapore

11.49	Central African Re	11.98	Denmark	12.48	Netherlands	12.40	Barbados	12.64	Ireland	12
11.24	Singapore	11.82	Trinidad and Toba	12.42	Barbados	12.17	Czech Republic	12.39	Barbados	12
11.23	🕛ed Kingdom	11.0.	Cermany	11.89	Belgium	12.16	Netherlands	12.01	Finland	11
11 .	Mongolia	11.28	Singa, hre	11.88	Denmark	11.59	Israel	11.74	Israel	11
10.69	Trinidad and Toba	11.22	Israel	11.82	Germany	11.36	Palau	11.64	Czech Republic	11
10.28	Nauru	11.02	Central Afric. n Rej	11.80	Israel	11.34	Belgium	11.44	Antigua and Barbu	. 11
10.12	Israel	10.90	Barbados	11.69	<b>Central African Re</b>	11.28	Germany	11.03	Netherlands	11
9.71	Poland	10.70	Mongolia	11.48	South Korea	11.24	Denmark	11.03	Germany	11
9.40	Norway	10.59	Iceland	11.15	Austria	10.79	Mongolia	10.91	<b>Central African Re</b>	10
9.40	Ukraine	10.41	United Kingdom	11.00	Greece	10.73	<b>Central African Re</b>	10.78	Japan	10
9.39	Barbados	10.38	South Korea	10.77	United Kingdom	10.53	Antigua and Barbu	10.69	Malaysia	10
9.12	'reland	10.27	Greece	10.53	Iceland	10.43	Norway	10.09	Belgium	10
8.92	Japa.	9.91	Norway	10.48	Norway	10.41	Malaysia	9.94	Urugu 🧃	g
8.65	Greece	9.71	Kazakhstan	10.37	Palau	10.30	Austria	<u>9 85</u>		g
8.62	Austria	9.55	Japan	10.04	Japan	10.16	Singapore	9.84	P (arus	9
8.60	South Korea	9.45	Austria	9.59	Mongolia	10.13	Poland	9.82	South Africa	g
8.50	Slovakia	9.36	Poland	9.40	Slovenia	9.67	Urugu 🧹	0 1	Poland	g
8.38	Uruguay	9.15	Italy	).17	Spain	9.o.	Rela Is	9.66	Denmark	9
8.31	Slovenia	8.92	Slovenia	01	Uruguay	9.60	Jaran	9.54	Iran	9
8.18	Venezuela	8.73	Spain	8.1	Poland	9.60	uth Africa د 🔨	9.50	Norway	9
7.90	Italy	8.69	Nauru	8.86	'taly	9.4°	Botswana	9.32	Austria	9
1990	Country	1995	Country	2000	Cu intry	20,5	Country	2010	Country	201
7.77	Botswana	8.45	Uruguay	8.83	Singapore	9.48	Slovenia	9.30	Bahamas	9
	11.24 11.23 11 1 10.69 10.28 10.12 9.71 9.40 9.40 9.39 9.12 8.92 8.65 8.62 8.60 8.50 8.38 8.31 8.18 7.90 <b>1990</b>	11.24Singapore11.23Used Kingdom11.23Mongolia10.69Trinidad and Toba10.69Trinidad and Toba10.28Nauru10.12Israel9.71Poland9.40Norway9.40Ukraine9.39Barbados9.12'reland8.65Greece8.62Austria8.60South Korea8.50Slovakia8.31Slovenia8.18Venezuela7.90Italy1990Country	11.24   Singapore   11.82     11.23   U sed Kingdom   11.0.     11.23   Mongolia   11.28     10.69   Trinidad and Toba   11.22     10.28   Nauru   11.02     10.21   Israel   10.90     9.71   Poland   10.70     9.40   Norway   10.59     9.40   Ukraine   10.41     9.39   Barbados   10.38     9.12   'reland   10.27     8.92   Japa.   9.91     8.65   Greece   9.71     8.62   Austria   9.55     8.60   South Korea   9.45     8.50   Slovakia   9.36     8.31   Slovenia   8.92     8.31   Slovenia   8.73     7.90   Italy   8.69     1990   Country   1995	11.24Singapore11.82Trinidad and Toba11.23Ued Kingdom11.0.Sermany11.1Mongolia11.28Singa, nre10.69Trinidad and Toba11.22Israel10.28Nauru11.02Central Afric, n Re10.12Israel10.90Barbados9.71Poland10.70Mongolia9.40Norway10.59Iceland9.40Ukraine10.41United Kingdom9.39Barbados10.38South Korea9.12'reland10.27Greece9.12'reland10.27Greece9.12'reland10.27Greece8.60South Korea9.45Austria8.61Slovakia9.55Japan8.62Austria9.55Japan8.63Slovakia9.36Poland8.73Slovenia8.92Slovenia8.18Venezuela8.73Spain7.90Italy8.69Nauru1990Country1995Country	11.24 Singapore 11.82 Trinidad and Toba 12.42   11.23 Used Kingdom 11.00 Germany 11.89   11.24 Mongolia 11.28 Singa, yre 11.88   10.69 Trinidad and Toba 11.22 Israel 11.82   10.28 Nauru 11.02 Central Afric, n Rej 11.80   10.12 Israel 10.90 Barbados 11.69   9.71 Poland 10.70 Mongolia 11.48   9.40 Norway 10.59 Iceland 11.15   9.40 Ukraine 10.41 United Kingdom 11.00   9.39 Barbados 10.38 South Korea 10.77   9.12 'reland 10.27 Greece 10.53   8.92 Japa, 9.91 Norway 10.48   8.65 Greece 9.71 Kazakhstan 10.37   8.62 Austria 9.55 Japan 9.59   8.50 Slovakia 9.36 Poland 9.40   8.88 Uruguay 9.15 <td< th=""><th>11.24Singapore11.82Trinidad and Toba12.42Barbados11.23U. ked Kingdom11.00Sermany11.89Belgium11.24Mongolia11.28Singa, yre11.88Denmark10.69Trinidad and Toba11.22Israel11.82Germany10.28Nauru11.02Central Afric, n Rej11.80Israel10.12Israel10.09Barbados11.69Central African Rej9.71Poland10.70Mongolia11.15Austria9.40Norway10.59Iceland11.15Austria9.40Ukraine10.41United Kingdom11.00Greece9.39Barbados10.38South Korea10.77United Kingdom9.12'-eland10.27Greece10.53Iceland9.12'-eland10.27Greece10.53Iceland8.65Greece9.71Kazakhstan10.37Palau8.65Greece9.71Kazakhstan10.37Palau8.65Slovakia9.36Poland9.40Slovenia8.50Slovakia9.36Poland9.40Slovenia8.33Uruguay9.15Italy3.17Spain8.34Venezuela8.73Spain8.1Poland7.90Italy8.69Nauru8.86taly1990Country1995Country2000Curutry</th><th>11.24 Singapore 11.82 Trinidad and Toba 12.42 Barbados 12.17   11.23 U. ed Kingdom 11.02 Germany 11.89 Belgium 12.16   11.2 Mongolia 11.28 Singa_re 11.88 Denmark 11.59   10.69 Trinidad and Toba 11.22 Israel 11.82 Germany 11.36   10.28 Nauru 11.02 Central Africiar Re 11.80 Israel 11.34   10.12 Israel 10.09 Barbados 11.69 Central Africar Re 11.28   9.71 Poland 10.70 Mongolia 11.48 South Korea 11.24   9.40 Norway 10.59 Iceland 11.15 Austria 10.79   9.41 Ukraine 10.41 United Kingdom 11.00 Greece 10.73   9.39 Barbados 10.27 Greece 10.53 Iceland 10.41   8.62 Greece 9.71 Kazakhstan 10.37 Palau 10.30   9.45 Japan 9.55 Japan</th><th>11.24Singapore11.82Trinidad and Toba12.42Barbados12.17Czech Republic11.23U.ed Kingdom11.00Germany11.89Belgium12.16Netherlands11.23U.ed Kingdom11.20Singa, re11.88Denmark11.59Israel10.69Trinidad and Toba11.22Israel11.82Germany11.36Palau10.28Nauru11.02Central Afric, n Re11.80Israel11.34Belgium10.12Israel10.90Barbados11.69Central African Re11.23Germany9.71Poland10.70Mongolia11.48South Korea11.24Denmark9.40Norway10.59Iceland11.15Austria10.79Mongolia9.40Ukraine10.41United Kingdom11.00Greece10.73Central African Re9.39Barbados10.38South Korea10.77United Kingdom10.53Antigua and Barbu9.41'eland10.27Greece10.53Iceland10.43Norway9.52Japa,9.91Norway10.48Norway10.41Malaysia8.65Greece9.71Kazakhstan10.37Palau10.30Austria8.66South Korea9.45Austria9.59Wongoua10.13Poland8.65Slovakia9.36Poland9.40Slovenia9.60Jarm8.65<t< th=""><th>11.24Singapore11.82Trinidad and Toba12.42Barbados12.17Czech Republic12.3911.23U. ed Kingdom11.00Germany11.89Belgium12.16Netherlands12.0111.14Mongolia11.28Singa_nre11.88Denmark11.59Israel11.7410.09Trinidad and Toba11.22Israel11.82Germany11.36Palau11.6410.28Nauru11.02Central Afric, n Re11.80Israel11.34Belgium11.4410.12Israel10.09Barbados11.69Central African Re11.28Germany11.039.71Poland10.07Mongolia11.48South Korea11.24Denmark11.039.40Norway10.59Iceland11.15Austria10.79Mongolia10.919.40Ukraine10.41United Kingdom11.03Antigua and Barbu10.699.12-eland10.27Greece10.53Iceland10.43Norway10.699.12-eland10.27Greece10.53Iceland10.43Norway10.699.12-eland10.27Greece10.53Iceland10.43Norway10.699.12-eland10.27Greece10.53Iceland10.43Norway10.699.12-eland10.27Greece10.53Iceland10.43Norway10.699</th><th>11.24Singapore11.82Trinidad and Toba12.42Barbados12.17Czech Republic12.39Barbados11.23IIeed Kingdom11.ceGermany11.89Belgium12.16Netherlands12.01Finland11.4Mongolia11.28Singa_ne11.88Denmark11.59Israel11.74Israel10.69Trinidad and Toba11.22Israel11.82Germany11.36Palau11.64Czech Republic10.28Nauru11.02Central Afric, n.Re11.80Israel11.34Belgium11.44Antigua and Barbu10.12Israel10.09Barbados11.69Central African Re11.24Germany11.03Germany10.12Israel10.07Mongolia11.14South Korea11.24Denmark11.03Germany9.71Poland10.70Mongolia11.15Austria10.79Mongolia10.04Central African Re9.40Norway10.59Iceland11.05Grece10.73Central African Re10.07Mongolia10.05Germany9.40Ukraine10.41United Kingdom11.00Grece10.73Antigua and Barbu10.69Malaysia9.41Versine10.27Grece10.53Iceland10.33Antigua and Barbu10.69Malaysia9.42Japan9.01Norway10.48Norway10.14Malaysia9.94U</th></t<></th></td<>	11.24Singapore11.82Trinidad and Toba12.42Barbados11.23U. ked Kingdom11.00Sermany11.89Belgium11.24Mongolia11.28Singa, yre11.88Denmark10.69Trinidad and Toba11.22Israel11.82Germany10.28Nauru11.02Central Afric, n Rej11.80Israel10.12Israel10.09Barbados11.69Central African Rej9.71Poland10.70Mongolia11.15Austria9.40Norway10.59Iceland11.15Austria9.40Ukraine10.41United Kingdom11.00Greece9.39Barbados10.38South Korea10.77United Kingdom9.12'-eland10.27Greece10.53Iceland9.12'-eland10.27Greece10.53Iceland8.65Greece9.71Kazakhstan10.37Palau8.65Greece9.71Kazakhstan10.37Palau8.65Slovakia9.36Poland9.40Slovenia8.50Slovakia9.36Poland9.40Slovenia8.33Uruguay9.15Italy3.17Spain8.34Venezuela8.73Spain8.1Poland7.90Italy8.69Nauru8.86taly1990Country1995Country2000Curutry	11.24 Singapore 11.82 Trinidad and Toba 12.42 Barbados 12.17   11.23 U. ed Kingdom 11.02 Germany 11.89 Belgium 12.16   11.2 Mongolia 11.28 Singa_re 11.88 Denmark 11.59   10.69 Trinidad and Toba 11.22 Israel 11.82 Germany 11.36   10.28 Nauru 11.02 Central Africiar Re 11.80 Israel 11.34   10.12 Israel 10.09 Barbados 11.69 Central Africar Re 11.28   9.71 Poland 10.70 Mongolia 11.48 South Korea 11.24   9.40 Norway 10.59 Iceland 11.15 Austria 10.79   9.41 Ukraine 10.41 United Kingdom 11.00 Greece 10.73   9.39 Barbados 10.27 Greece 10.53 Iceland 10.41   8.62 Greece 9.71 Kazakhstan 10.37 Palau 10.30   9.45 Japan 9.55 Japan	11.24Singapore11.82Trinidad and Toba12.42Barbados12.17Czech Republic11.23U.ed Kingdom11.00Germany11.89Belgium12.16Netherlands11.23U.ed Kingdom11.20Singa, re11.88Denmark11.59Israel10.69Trinidad and Toba11.22Israel11.82Germany11.36Palau10.28Nauru11.02Central Afric, n Re11.80Israel11.34Belgium10.12Israel10.90Barbados11.69Central African Re11.23Germany9.71Poland10.70Mongolia11.48South Korea11.24Denmark9.40Norway10.59Iceland11.15Austria10.79Mongolia9.40Ukraine10.41United Kingdom11.00Greece10.73Central African Re9.39Barbados10.38South Korea10.77United Kingdom10.53Antigua and Barbu9.41'eland10.27Greece10.53Iceland10.43Norway9.52Japa,9.91Norway10.48Norway10.41Malaysia8.65Greece9.71Kazakhstan10.37Palau10.30Austria8.66South Korea9.45Austria9.59Wongoua10.13Poland8.65Slovakia9.36Poland9.40Slovenia9.60Jarm8.65 <t< th=""><th>11.24Singapore11.82Trinidad and Toba12.42Barbados12.17Czech Republic12.3911.23U. ed Kingdom11.00Germany11.89Belgium12.16Netherlands12.0111.14Mongolia11.28Singa_nre11.88Denmark11.59Israel11.7410.09Trinidad and Toba11.22Israel11.82Germany11.36Palau11.6410.28Nauru11.02Central Afric, n Re11.80Israel11.34Belgium11.4410.12Israel10.09Barbados11.69Central African Re11.28Germany11.039.71Poland10.07Mongolia11.48South Korea11.24Denmark11.039.40Norway10.59Iceland11.15Austria10.79Mongolia10.919.40Ukraine10.41United Kingdom11.03Antigua and Barbu10.699.12-eland10.27Greece10.53Iceland10.43Norway10.699.12-eland10.27Greece10.53Iceland10.43Norway10.699.12-eland10.27Greece10.53Iceland10.43Norway10.699.12-eland10.27Greece10.53Iceland10.43Norway10.699.12-eland10.27Greece10.53Iceland10.43Norway10.699</th><th>11.24Singapore11.82Trinidad and Toba12.42Barbados12.17Czech Republic12.39Barbados11.23IIeed Kingdom11.ceGermany11.89Belgium12.16Netherlands12.01Finland11.4Mongolia11.28Singa_ne11.88Denmark11.59Israel11.74Israel10.69Trinidad and Toba11.22Israel11.82Germany11.36Palau11.64Czech Republic10.28Nauru11.02Central Afric, n.Re11.80Israel11.34Belgium11.44Antigua and Barbu10.12Israel10.09Barbados11.69Central African Re11.24Germany11.03Germany10.12Israel10.07Mongolia11.14South Korea11.24Denmark11.03Germany9.71Poland10.70Mongolia11.15Austria10.79Mongolia10.04Central African Re9.40Norway10.59Iceland11.05Grece10.73Central African Re10.07Mongolia10.05Germany9.40Ukraine10.41United Kingdom11.00Grece10.73Antigua and Barbu10.69Malaysia9.41Versine10.27Grece10.53Iceland10.33Antigua and Barbu10.69Malaysia9.42Japan9.01Norway10.48Norway10.14Malaysia9.94U</th></t<>	11.24Singapore11.82Trinidad and Toba12.42Barbados12.17Czech Republic12.3911.23U. ed Kingdom11.00Germany11.89Belgium12.16Netherlands12.0111.14Mongolia11.28Singa_nre11.88Denmark11.59Israel11.7410.09Trinidad and Toba11.22Israel11.82Germany11.36Palau11.6410.28Nauru11.02Central Afric, n Re11.80Israel11.34Belgium11.4410.12Israel10.09Barbados11.69Central African Re11.28Germany11.039.71Poland10.07Mongolia11.48South Korea11.24Denmark11.039.40Norway10.59Iceland11.15Austria10.79Mongolia10.919.40Ukraine10.41United Kingdom11.03Antigua and Barbu10.699.12-eland10.27Greece10.53Iceland10.43Norway10.699.12-eland10.27Greece10.53Iceland10.43Norway10.699.12-eland10.27Greece10.53Iceland10.43Norway10.699.12-eland10.27Greece10.53Iceland10.43Norway10.699.12-eland10.27Greece10.53Iceland10.43Norway10.699	11.24Singapore11.82Trinidad and Toba12.42Barbados12.17Czech Republic12.39Barbados11.23IIeed Kingdom11.ceGermany11.89Belgium12.16Netherlands12.01Finland11.4Mongolia11.28Singa_ne11.88Denmark11.59Israel11.74Israel10.69Trinidad and Toba11.22Israel11.82Germany11.36Palau11.64Czech Republic10.28Nauru11.02Central Afric, n.Re11.80Israel11.34Belgium11.44Antigua and Barbu10.12Israel10.09Barbados11.69Central African Re11.24Germany11.03Germany10.12Israel10.07Mongolia11.14South Korea11.24Denmark11.03Germany9.71Poland10.70Mongolia11.15Austria10.79Mongolia10.04Central African Re9.40Norway10.59Iceland11.05Grece10.73Central African Re10.07Mongolia10.05Germany9.40Ukraine10.41United Kingdom11.00Grece10.73Antigua and Barbu10.69Malaysia9.41Versine10.27Grece10.53Iceland10.33Antigua and Barbu10.69Malaysia9.42Japan9.01Norway10.48Norway10.14Malaysia9.94U

## Japan



	Country	1990	Country	1995	Country	2000	Country	2005	Country	2010	Country	201
	Brunel	49, 33	Kuwalit	73.13	Kuwalit	65.64	Kuwalit	76.41	Kuwalit	62.47	Kuwait	- 54
_	nited Arab Emirat	40.13	Brunel	46.38	Brunel	46.49	Optor	52.10	Brunel	46.98	Brunel	46
Australia	uvolt	37.32	United Arab Emirat	38.91	Optar	41.58	Brunel	44.83	Optor	39.13	Nitae	- 45
/ (450) 4114	atar	29.75	Optor	37.30	United Arab Emirat	34.99	United Arab Emirat	32.13	Nitae	28.65	Optor	36
	Delhe	29.05	Delhe	29.94	Autrala	N. M	Dolbo	29.11	Dolbo	28.29	Dolbo	29.
	Autrala	20.05	Gahrain	29.64	lat	29.1.	ucombourg	27.95	Oman	27.92	Oman	27.
	Bahrain		Auto -		delbe	28.55		27.7*	drab	25,39	Dahrain	25
	United Star		Common Stations	21.26	Oman	27.97	Auto	-1660	Bahrain	24.40		- 25
USA	Oman	22.00	Oman	20.02	United States	23.95	Oman	25.94	Luxembourg	23.92	United Arab Emirat	- 24
	Libya	21.16	Corr	20.00		- 12	Equatorial Guinea	25.83	United Arab Emirat	23.73	Libya	21
	Canada		-10/3	19.43	Luxembourg	21.10		24.30	Libya	22.61	Canada	20
	NewTealand	19.01	New Zealand	18.27	Nitae	Ja V	United	22.92	Equatorial Guinea	21.33	Turkmente	20
	Nikae	16.40	Nikae	16.90	Libya	18.66	Law			20	- OUT	20
Canada	Grenada	16.29	Grenada	16.61	New Tealand	19.40	Libya	20.91	Canada		United States	19
	Indand	15.04	Ireland	15.76	Ireland	17.39	New Zealand	In	- Amerikan	19.44	Tourse and the second	19
	Finland	14,75	Finland	14.62	Grenada	17.28	Turkmenistan	18.13	Trinklad and Tobage	19.11	Trinklad and Tobagy	19
	Germany	14,59	Runda	14.45	Turkmenistan	14.51	Grenada	17.92	Grenada	18.39	Grenada	18
Russia	Nauru	14,23	Kambhatan	10.00		11.92	Ireland	16.77	Saudi Arabia	17.69	Saudi Arabia	19
Rassia	Netherlands	11.18	Extenia	14.40	Finland	- 40	Trinklad and Tobage	16.40	Estania	17.30	Kazakhitan	19
	Denmark	12.97	Denmark	14.24	Equatorial Guinea	13.89	a series	15.77	Kazakhitan	17.28	Estania	17
	United Kingdom	12.90	Carch Republic	14.05	Carch Republic	13.76	Runda	14.70	New Zealand	16.95	Palau	17
	Country	1990	Country	1995	Country	2000	Country	24-	Country	2010	Country	201
	Morgola	12.81	Netherlands	13.93	Extonia	13.53	Saudi Arabia	14.67	Rime	15.21	New Zealand	16
	Trinklad and Tobagy	12.31	Turkmenistan	13.39	Saudi Arabia	13.39	Kazakhitan	13.73	Finland			15
	Central & Mican Ben	12 21	Saud Arabia	11 29	Balakan	13.25	Courb Baraible	13.47	Induced	11 57	Manada	

#### ADDRESS

Malta

## China

6.59 5 6.40 / Cameroon Antigua and Barbuc 6.31 Saint Lucia 5.74 F 5.72 0 Malaysia 5.67 / Portugal World 5.62 Paraguay 5.25 Zambla 5.18 P 5.17 5 Nam bla 5.02 Cuba Mexico 5.00 4.97 4 Jordan Saint Kitts and Nevil 4.77 8 4.46 / Iran 4.35 1 Synta Angola 4.29 1 Gamble 4.08 0 Cook Listends 3.91 Sudan 3.83 F Depart 3,73 5 1.71 1 Turkey 3.67 1 Jamaka Albania 3.56 Online 1.51 Algoria 3.50 Colorn bla 1.40 3.29 Guyana Zimbabwe 1.25 ( Mauritania 3.08 5 Bollyla 101 / 3.04 0 Vanuatu Seychelles 2.94 2 2.93 1 Panama Ecuador 2.85 ( Lebanon 2.75 China 2.69 Thaland 2.69 0 Costa Rica 2.68 0 Chard 2.60 Dominica 2.44 5 Tonta 2.40 FILL Tunkle 2 Swootbind 2.31 2.26 Nicaragua Samoa 2.17 Egypt

Dominican Republic

2.12 Panama

1.12	LAND THE	8.44	USE 1
7.00	Sweden	8.18	Franc
6.99	Usbekkitan	7.90	Ukral
6.91	South Africa	7.77	Dotory
6.77	Suriname	7.75	Cypru
6.59	Spain	7.54	Walky
6.43	Aantaljan	7.50	Iraq
6.31	Switzenland	7.33	Servet
5.74	Romania	7.31	Debri
5.72	Cyprus	7.30	
5.67	Argentina	7.25	Portu
5.62	Hungary	7.05	Swed
5.25	Malta	7.01	Argen
5.18	Palau	6.98	Duiga
5.17	Saint Lucia	6.95	Switz
5.02	Malaysia	6.79	
5.00	Bahamas	6.69	
4.97		6.67	
4.77		6.61	Palau
	Antigua and Barbuc	6.53	
4.35	Iraq	6.48	
4.29	Lithuania	6.07	
4.08	Cameroon	5.91	Malta
3.91	Iran	5.90	
1.91	Paraguay	5.71	Roma
1.71	Saint Kitts and Nevil	5.47	Mexik
1.71	Latvia	5.43	Sunha
3.67	Namibia	5.41	Lithu
1.56	World	5.40	Leba
1.51	Lebanon	5.39	World
1.50	Mexico		Croat
1.40		4.92	
125	Jordan Croatia	4.85	Bornk
1.08		4.64	
3.04	Angola	4.43	Parag
1.04	Guyana		Gabo
2.94	Zambia	4.20	
2.93	Turkey	4.18	
2.95	Gamble	4.13	
2.75	Moldova	4.12	
2.69	Jamaka		Guya
2.69	Cook Islands	4.02	
2.68	Chile	3.95	Suda
2.60		3.92	Ango
2.44	Sudan	3.90	
2.40	Thaland	3.90	
3 38	Colombia	1.50	
2.1	Dollyla	1.49	Cuba
2.31	Cutton	3.43	That
2.26	A. to	3.42	Jorda
2.17	Chita	3.39	Alger
2.15	Seycheles		_

1000	10.4953	V es
C.0	8.37	Ant
dine .	8.25	Slo
ADITO N	8.25	Deb
Lat.	8.19	Ulo
eyedas -	7.91	OVE
	7.87	Seg
holes.	7.86	Fra
	7.94	Inat
hAfrica	7.71	D-4
lagal	7.60	Upt
dem	7.53	Ma
entária.	7.49	Por
aria	7.16	Arg
aerland	7.16	Hu
pus and Barbuc	7.08	Sw
pary	7.02	Sw
baljan	6.79	Nat
	6.74	Aar
	6.69	Sal
Lucia	6.50	LH
TT-AL	6.32	Sal
a	6.24	Ina
Kitts and Nevil	5.95	Cno
ania	5.94	Ror
ko	5.74	Me
a me	5.67	Det
uarria.	5.55	Det
non		Wite
8	5.41	Sur
tin .	5.41	Dot.
noon	5.40	CN
is and Herzego	5.34	Lat
bia .	5.31	Cox
ErmA.	5.08	An
ery .	4.90	Nat
	4.77	Par
la l	4.66	Syr
l dands.	4.57	Let
	4.47	Car
	4.46	Chi
Arta	4.40	The
sica	4.40	7
en sta	4.20	
talan	6.1/	.an Bra
	1	
	2.5	No
h Korea	1.99	Gal
and	1.85	Gal
	1.92	Gu
rta	175	Ale
	1.49	Par

3.37 Bolvis

8.40	Versealers	36
8.37	Antigua and Barbuc	9
8.25	Skovakla	2
8.25	Delerus	9
8.19	Ukraine	9
7.91	Cyprus	9
7.97	Seychelles	2
7.96	France	2
7.94	Iran	9
7.71	Bulgaria	9
7.60	Usbekktan	7
7.53	Malta	7
7.49	Portugal	7
7.16	Argentina	7
7.16	Hungary	7
7.08	Switzerland	7
7.02	Sweden	7.
6.79	Nauru	6
	Azerbaljan Color (2000)	6
6.69	Saint Kitts and Nevil	6
6.50	Lithuania Saint Lucia	6
6.24	Iraq	6
5.95	Croatia	6
5.94	Romania	- 7
5.74	Mexico	6
5.67	Bahamas	6
5.55	Bomia and Herzego	6
5.53	World	5
5.41	Suriname	5
5.41	Botinearca	5
5.40	Own	5
5.34	Latvia	5
5.31	Cook lidends	5
5.08	Angola	5
4.90	Namibia	5
4.77	Paraguay	4
4.66	Syria	4
4.57	Lebano	4
4.47	Carnerson	4
4.46	Chile	4
4.40	The and	4
4.40	T fkey	- 4
4,38	adam	- 4
4.20	(amaica	4
4.17	Broad	- 4
4.72	Jordan	4
Ø 12	North Korea	4
1.89	Gabon	4
1.85	Gamble	4
1.92	Guyana	4
1.75	Algoria	4
1.49	Panama	1
3, 39	Dollyin	1

	unselungeom	N.U.4	SHOVENID
	Greece		Ovina
8.68	Iceland	8.90	
	Seycheles	8.28	
	Ukraine	8.13	
0.53		8.02	<sup>5</sup> ant Kitts and Nevil
8.45	Bulgaria	8.00	<b>Somia and Heraego</b>
	Cyprus		Argentina
	Skovakla	.90	
	Argentina	7.77	
	Bahamas	7.50	
	Usbeklatan	7.55	
7.76			Skovakla
7.73	Maita	7.48	Aaerbaljan
7.28	China	7.43	Italy
7.21	Bomb and veraego	7.36	Malta
7.00	France	7.34	France
6.71	Spain	7.27	Serbla
6.61	Salet attrand Nevil	7.01	Spain
6.57	5y carriend	6.77	Lithuania
6.51	1 chuanta	6.65	Saint Lucia
6.50	Section	6.54	Switzenland
6.4	Saint Lucia	6.50	World
6 0	Azerbaljan	6.36	Latvia
. 29	Rungary	6.36	
	Angola	6.32	Botesana
	Latvia	6.29	Cook Islands
6.00		6.25	
	Mexico		Angola
	World	6.15	
5.58	Portugal	6.14	
	Croatia		Portugal
	Suriname	5.90	
	Cook lidends	5.81	
	Montenegro		Croatia
	Romania	5.67	
	Paraguay		Thaland
	Lebanon	5.50	
	Chile	5.35	Turkey
	Namibia	5.21	Guyana
	Turkey	5.18	
4.67	Thaland	5.10	
4.66	Nauru	4.94	
	Guyana	4.79	
4.53		4.73	
	Algeria	4.58	
	Bolivia	4.30	
	Mauritius	4.33	
	Cuba	4.33	
	Syria		
	Sudan	4.27	
	Gamble		Gamble
	Panama	4.24	
3,79	Cameroon	4.13	Cameroon

36.4

8.4

a.4

8.4

8.3

a. c

7.5

7.5

7.6

7.6

7.5

7.5

7.4

7.4

7.0

7.0

6.5

6.6

6.5

6.4

6.4

6.3

6.3

6.2

6.1

6.0

6.0

6.0

5.5

5.5

5.5

5.6

5.6

5.7

5.4

5.4

5.4

5.4

5.3

5.3

5.3

5.1

5.0

4.5

4.5

4.5

4.5

4.5

4.4

4.0

4.0

4.0

1.5

3.5



	TON	Angoa	4.4.4	Lankey .	<li>4. MU</li>	NAME OF COMPANY	2.02	Res and a local sector of the	5.67	Homania	5.46
Thailand	1.04	Guyana	4.37	Gabon	4.77	Paraguay	4.92	Paraguay	5,56	That	5.42
Thailand	2.94	Zambia	4.20	Latvia	4.66	Synta	4.97	Lebanon	5,50	M denegro	5.40
	2.93	Turkey	4.18	Cook Islands	4.57	Lebanon	4.95	Chile	5.35	, drikery	5.39
Ecuador	2.85	Gamble	4.13	Chile	4.47	Cameroon	4.77	Namibia	-	Guyana	5.35
Lebanon	2.75	Moldova	4.12	Syria	4.46	Chile	4.69	Turkey	5.10	Sweden	5.29
China	2.69	Jamaka	4.04	Guyana	4.40	Thaland	4.67	P	5.10	Lebanon	5.11
Thaland	2.69	Cook Literada	4.02	Jamaka	4.40	Turk	4.65	Nauru	4.94	Proof	5.03
Costa reco	2.68	Chile	1.95	Sudan	4.38	Sr 📶	4.57	Guyana	4.79	Algoria	4.98
Chuid	2.60	Broat	1.92	Angola	4.20	maica	4.53	Brazil	4.73	Namibia	4.97
Dominica	10-	Sudan	1.90	Gambla	4.7	Brad	4.43	Algeria	4,58	Nauru	4.53
Tonga	2.40	The	1.90	Broot	12	Jordan	4.28	Bollyla	4.38	Mauritius	4.52
FU	2.38	Colombia	1.50	North Korea	1.12	North Korea	4.27	Mountilus	4.33	Bolivia	4.50
Tunkla	2.36	Bolivia	1.49	Cuba	3.99	Gabon	4.21	Cuba	4.33	Panama	4.45
Swoolland	2.31	Cuba			1.85	Gambla	4.13	Synta	4.31	Cuba	4.08
Nicaragua	2.26	Algoria	3.42	Jordan	1.92	Guyana	4.11	Sudan	4.27	Gabon	4.05

	Mozambique	1.38	Samoa	2.13	Albania	2.36	Vanuatu	2.50	Vietnam	2.80	Moldova	2.82
	India	1.37	Peru	2.07	Nicaragua	2.33	Honduras	2.49	Vanuatu	2.79	Vietnam	2.81
	Myanmar	1.37	Swaziland	2.07	Fiji	2.32	Nicaragua	2.43	Peru	2.77	Kyrgyzstan	2.73
	Bhutan	1.36	Kyrgyzstan	2.06	Papua New Guinea	2.31	Samoa	2.39	Maldives	2.69	Samoa	2.67
	Niger	1.35	Nigeria	2.04	Samoa	2.28	Swaziland	2.39	Saint Vincent and	2.65	Vanuatu	2.66
	Sri Lanka	1.30	Eritrea	1.96	Peru	2.27	Peru	2.34	Samoa	2.54	North Korea	2.55
	El Salvador	1.28	Armenia	1.94	Honduras	2.13	Armenia	2.30	Armenia	2.46	Saint Vincent and	2.53
India	Guinea	1.25	Nicaragua	1.94	Saint Vincent and	2.09	Papua New Guinea	2.22	Nicaragua	2.42	Honduras	2.44
IIIMIA	Burkina Faso	1.25	Saint Vincent and	1.90	Eritrea	1.95	Vietnam	2.16	Honduras	2.36	Nicaragua	2.37
	Afghanistan	1.24	Ivory Coast	1.84	Nigeria	1.94	Maldives	2.10	Swaziland	2.30	Moroe	2.33
	Guatemala	1.23	Bosnia and Herzeg	1.81	Kyrgyzstan	1.85	Morocco	2.07	Chad	2.2	mula	2.28
	Guinea-Bissau	1.22	Madagascar	1.77	Senegal	1.84	Nigeria	2.05	Morocco	2.23	Swaziland	2.25
	Lesotho	1.18	Senegal	1.69	Maldives	1.83	El Salvador	2.02	Kyrgyzstan	2.16	Chad	2.17
	Solomon Islands	1.11	<b>Republic of the Co</b>	1.69	Armenia	1.82	Kyrgyzstan	1.97	Ind"	2.11	Papua New Guinea	2.16
	<b>Republic of the Co</b>	1.07	Bhutan	1.68	Morocco	1.76	Zimbabwe	1.93	apua New Guinea	2.08	Lesotho	1.99
	Nepal	1.07	El Salvador	1.68	El Salvador	1.76	Senegal	ء 1	Lesotho	2.04	Myanmar	1.92
	Vietnam	1.03	Philippines	1.68	Philippines	1.73	<b>Republic of the Co</b>	1.88	El Salvador	1.96	Bhutan	1.91
	Benin	01	Cambodia	1.67	Bhutan	1.72	Sri Lanka	1.80	Senegal	1.89	Sri Lanka	1.87
	Yemen	0.9	Mali	1.67	Mali	1.72	Mali	1.79	Myanmar	1.84	El Salvador	1.85
	Democratic Repub	0.9	Morocco	1.64	Sri Lanka	1.64	Myanmar	1.78	Cambodia	1.83	Zimbabwe	1.82
	Malawi	0.95	Tanzania	1.56	Vietnam	1.63	Lesotho	1.74	Mali	1.82	Senegal	1.80
	Тодо	0.93	Pakistan	1.54	Guatemala	1.63	India	1.72	Zimbabwe	1.81	Cambodia	1.80
	Sierra Leone	0.89	Manmar	1.52	Myanmar	1.60	Paki .an	1.72	Pakistan	1.80	Pakistan	1.80
	Ghana	0.85	Djibouli	1.52	Pakistan	1.60	auatemala	1.71	Sri Lanka	1.79	Mali	1.77
	Maldives	0.84	India	1.48	India	1.59	Philippines	1.67	Nigeria	1.79	Nigeria	1.77
		0.00					- 1 11	• • •	- 11 - 41 -			



## Malaysia

Japan	9.40	Ukraine	10.41	United Kingdom	11.00	Greece	10.73	Central African Rej	10.78	Japan	10.55
Greece	9.39	Barbados	10.38	South Korea	10.77	United Kingdom	10.53	Antigua and Barbu	10.69	Mal ,a	10.20
Botswana	9.12	Iceland	10.27	Greece	10.53	Iceland	10.43	Norway	500	Belgium	10.17
Iraq	8.92	Japan	9.91	Norway	10.48	Norway	10.41	Malaysia	9.94	Uruguay	9.98
France	8.65	Greece	9.71	Kazakhstan	10.37	Palau	10.30	Austriz	9.85	Singapore	9.88
Venezuela	8.62	Austria	9.55	Japan	10.04	Japan	10.16	Sing pore	9.84	Belarus	9.55
Italy	8.60	South Korea	9.45	Austria	9.59	Mongolia	10.13	P land	9.82	South Africa	9.49
Hungary	8.50	Slovakia	9.36	Poland	9.40	Slovenia	9.67	Jruguay	9.71	Poland	9.43
Uruguay	8.38	Uruguay	9.15	Italy	9.17	Spain	9.62	Belarus	9.66	Denmark	9.38
Bahamas	8.31	Slovenia	8.92	Slovenia	9.01	Uruguay	9.6	Japan	9.54	Iran	9.26
South Africa	8.18	Venezuela	8.73	Spain	8.99	Poland	<b>5</b> 00	South Africa	9.50	Norway	9.18
Sweden	7.90	Italy	8.69	Nauru	8.86	Italy	9.49	Botswana	9.32	Austria	9.15
Country	1990	Country	1995	Country	2000	Country	2005	Country	2010	Country	2013
Switzerland	7.77	Botswana	8.45	Uruguay	8.83	Singapore	9.48	Slovenia	9.30	Bahamas	9.04
North Korea	7.68	France	8.39	Venezuela	8.70	Malay ,a	9.33	Venezuela	9.08	Iceland	8.96
Suriname	7.27	Bulgaria	8.28	Slovakia	8.48	South Africa	9.23	Iran	9.03	Venezuela	8.85
Argentina	7.12	Belarus	8.23	Uzbekistan	8.4	Venezuela	8.85	United Kingdom	9.03	Slovenia	8.72
Malta	7.00	Sweden	8.18	France	8.37	Antigua and Barbu	8.77	Greece	9.00	China	8.49
Gabon	6.99	Uzbekistan	7.90	Ukraine	8.25	Slovakia	8.68	Iceland	8.90	United Kingdom	8.45
Spain	6.91	South Africa	7.77	Botswana	8.25	Belarus	8.63	Seychelles	8.28	Iraq	8.40
South Korea	6.77	Suriname	7.75	Cyprus	8.19	Ukraine	8.54	Ukraine	8.13	Ukraine	8.33
Cyprus	6.59	Spain	7.54	Malaysi	7.91	Cyprus	8.53	Italy	8.02	Saint Kitts and Nev	8.04
Cameroon	6.43	Azerbaijan	7.50	Iraq	7.87	Seychelles	8.45	Bulgaria	8.00	Bosnia and Herzeg	7.89
Antigua and Barbu	6.31	Switzerland	7.33	S , chelles	7.86	France	8.13	Cyprus	7.92	Argentina	7.86
Saint Lucia	5.74	Romania	7.31	ðelarus	7.84	Iran	8.08	Slovakia	7.90	Greece	7.68
Malaysia	5.72	Cyprus	7.30	South Africa	7.71	Bulgaria	8.03	Argentina	7.77	Seychelles	7.65
Portugal	5.67	Argentina	7.1 5	Portugal	7.60	Uzbekistan	7.85	Bahamas	7.58	Bulgaria	7.55
World	5.62	Hungary	7 05	Sweden	7.53	Malta	7.77	Uzbekistan	7.55	Uzbekistan	7.52
Paraguay	5.25	Malta	.01	Argentina	7.49	Portugal	7.76	Iraq	7.52	Slovakia	7.43
Zambia	5.18	Palau	6.98	Bulgaria	7.16	Argentina	7.73	Malta	7.48	Azerbaijan	7.43
Namibia	517	Saint Lucia	6.85	Switzerland	7.16	Hungary	7.28	China	7.43	Italy	7.05
Cuba	5.02	Malaysia	6.79	Antigua and Barbu	7.08	Switzerland	7.21	Bosnia and Herzeg	7.36	Malta	7.04
Maulaa	E 00	Dahamas	6 60	Uningen	7.02	C	7 00	F	7 7 4	F	6 00



## Outside of Japan, Example Railway company develops a city in Vietnam



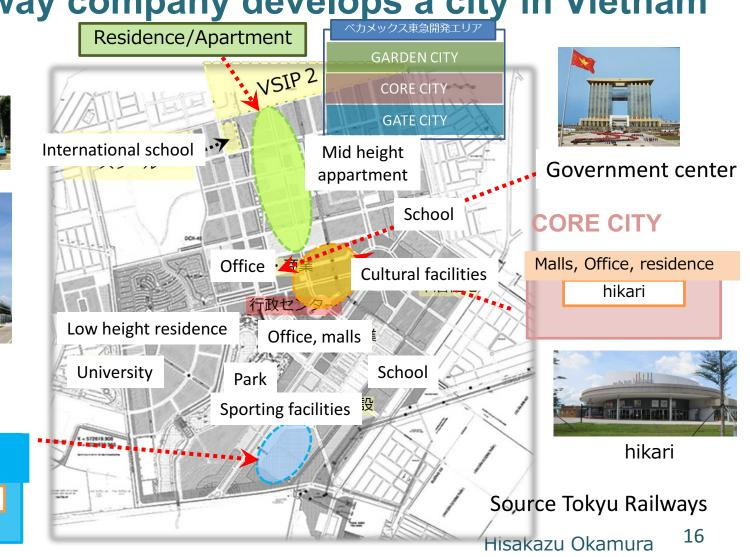


SORA gardens I

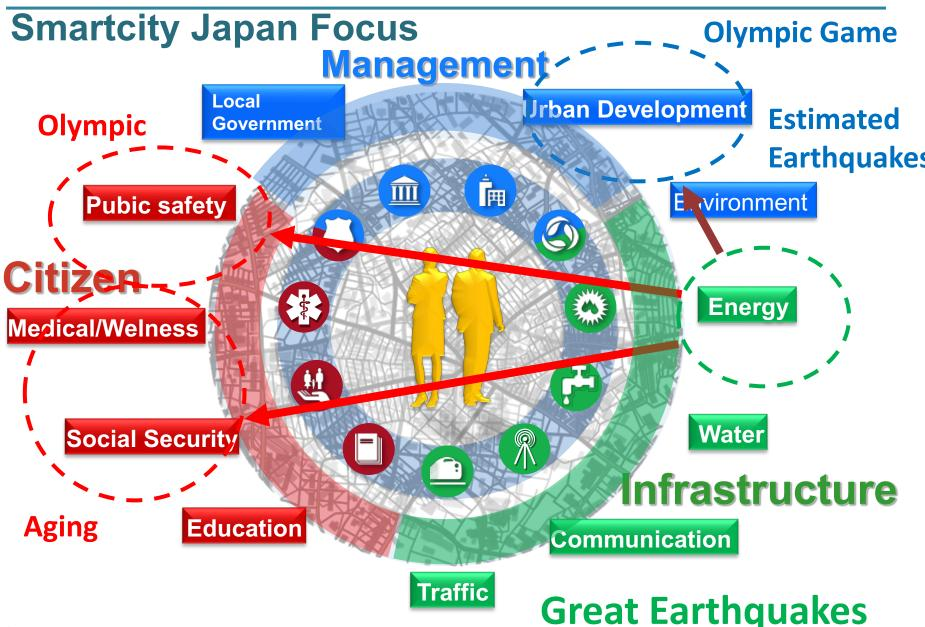
#### **GATE CITY**

Malls, Amusement, Appartment

SORA gardens I

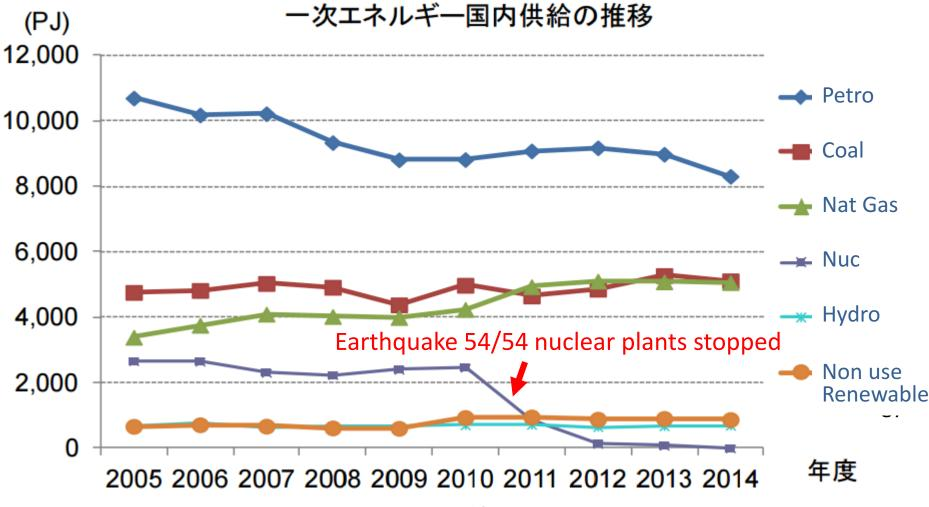








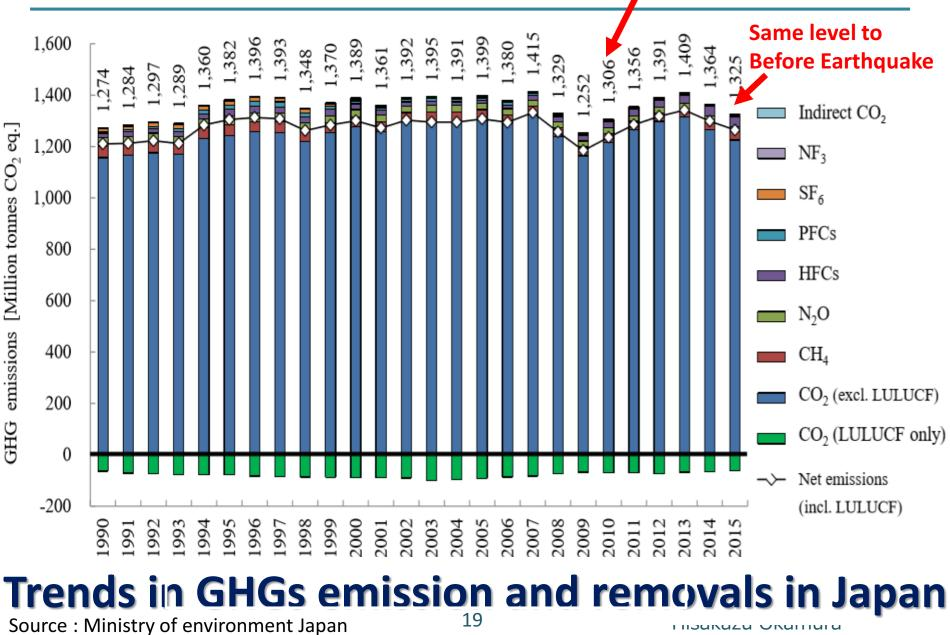
## Japan Primary Power supply transition

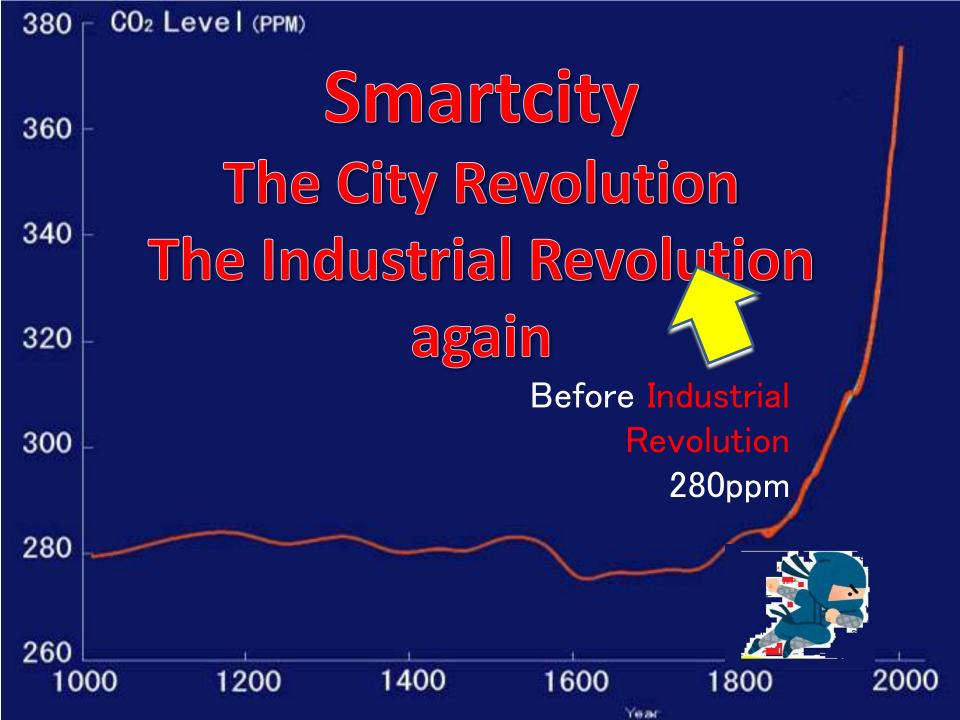


Source : Ministry of environment Japan



#### Earthquake 54/54 nuclear plants stopped







# Hisakazu Okamura okamurahh@gmail.com

## THANKYRU